LB1205M

Monolithic Digital IC High-Voltage, Large-Current Darlington Driver



Overview

The LB1205M is a 4-unit, high withstand voltage (65V), large-current (1.5A) Darlington driver array with input low active configuration and sync output.

Features

- 4-unit, high withstand voltage design (65V), large-current (1.5A) Darlington driver.
- PNP input type (low active).
- On-chip spark killer diodes.
- On-chip input protection diodes.
- Capable of being driven directly from 5V operated CMOS, TTL.

Specifications

Absolute Maximum Ratings at $Ta = 25^{\circ}C$

Parameter	Symbol	Conditions	Ratings	Unit
Maximum supply voltage	V _{DD} max		7.0	V
	V _{CC} max		62	V
Output supply voltage	V _O max		65	V
Input supply voltage	V _{IN} max	$V_{IN} \ge GND$	V _{DD} -7.0 to V _{DD} -10.0	V
Output current	I _O max		1.5	А
Spark killer diode forward current	IFS		1.5	А
Allowable power dissipation	Pd max	Independent IC	0.65	W
		Mounted on the recommended PCB	1.7	W
Operating temperature	Topr		-20 to +75	°C
Storage temperature	Tstg		-55 to +150	°C

Stresses exceeding Maximum Ratings may damage the device. Maximum Ratings are stress ratings only. Functional operation above the Recommended Operating Conditions is not implied. Extended exposure to stresses above the Recommended Operating Conditions may affect device reliability.

LB1205M

Allowable Operating Conditions at $Ta = 25^{\circ}C$

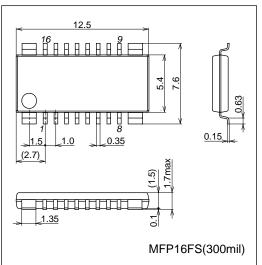
Parameter	Symbol	Conditions	Ratings	Unit
Supply voltage range	V _{DD}		3.5 to 7.0	V
Input "ON" level voltage	V _{IN} on	$V_{IN} \ge GND, I_O = 1.0A$	V _{DD} -7.0 to V _{DD} -2.6	V
Input "OFF" level voltage	VIN ^{off}	$I_{O} \leq 30 \mu A$	V _{DD} -0.3 to V _{DD} +10.0	V

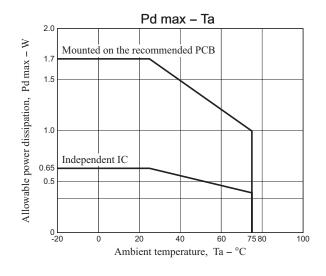
Electrical Characteristics at Ta = 25°C, $V_{DD} = 5V$

Parameter	Symbol	Conditions	Ratings			Unit
			min	typ	max	Unit
Output saturation voltage	V _O sat1	$V_{IN} = V_{DD}$ -5.0V, $I_{O} = 0.5A$			1.2	V
	V _O sat2	$V_{IN} = V_{DD}$ -5.0V, $I_{O} = 1.0A$			1.5	V
	V _O sat3	$V_{IN} = V_{DD}$ -5.0V, $I_{O} = 1.5A$			2.0	V
Output sustain voltage	V _O sus	I _O = 100mA	65			V
Input current	IIN	$V_{DD} = 7.0V, V_{IN} = V_{DD} - 7.0V$			1.0	mA
Spark killer diode forward voltage	V _{FS}	I _{FS} = 1.5A			3.0	V
Spark killer diode reverse current	I _{RS}	$V_{CC} = 62V, V_O = 0V$			30	μA

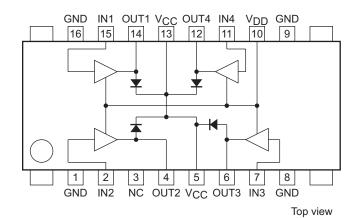
Package Dimensions

unit : mm (typ) 3097B





Pin Assignment



Equivalent Circuit

10

7 5

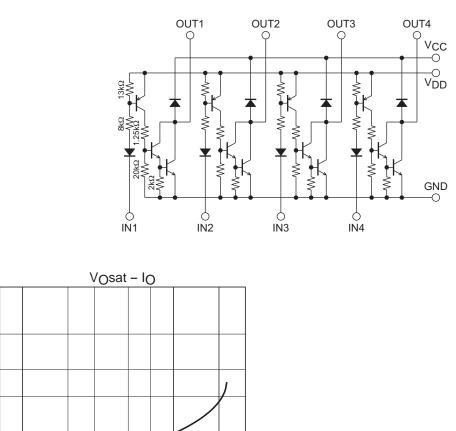
3

2

1.0 7 5-

0.1

Output saturation voltage, VOsat - V



1.0

Output current, IO - A

ON Semiconductor and the ON logo are registered trademarks of Semiconductor Components Industries, LLC (SCILLC). SCILLC owns the rights to a number of patents, trademarks, copyrights, trade secrets, and other intellectual property. A listing of SCILLC's product/patent coverage may be accessed at www.onsemi.com/site/pdf/Patent-Marking.pdf. SCILLC reserves the right to make changes without further notice to any products herein. SCILLC makes no warranty, representation or guarantee regarding the suitability of its products for any particular purpose, nor does SCILLC assume any liability arising out of the application or use of any product or circuit, and specifically disclaims any and all liability, including without limitation special, consequential or incidental damages. "Typical" parameters which may be provided in SCILLC data sheets and/or specifications can and do vary in different applications and actual performance may vary over time. All operating parameters, including "Typical" must be validated for each customer application by customer's technical experts. SCILLC does not convey any license under its patent rights nor the rights of others. SCILLC products are not designed, intended, or authorized for use as components in systems intended for surgical implant into the body, or other applications intended to support or sustain life, or for any other application in which the failure of the SCILLC product could create a situation where personal injury or death may occur. Should Buyer purchase or use SCILLC products for any such unintended or unauthorized application, Buyer shall indemnify and hold SCILLC and its officers, employees, subsidiaries, affiliates, and distributors harmless against all claims, costs, damages, and expenses, and reasonable attorney fees arising out of, directly or indirectly, any claim of personal injury or death associated with such unintended or unauthorized use, even if such claim alleges that SCILLC was negligent regarding the design or manufacture of the part. SCILLC is an Equal